



COMPANY PROFILE

COMPANY PROFILE

Skytech Elevator was envisaged, promoted and incorporated by skytech Elevator Jaipur, The company was wellplanned andestablished to manufacture prime quality Elevator Traction Machine.

An entrepreneurship which is a committed organization with a Since endeavour, with a foresight of vision and earnest passion to rise and serve, excel and grow, perform and prove, The company is determined to achieve its rightful place in the global market, It believes, freedom inspires ideas and innovative skills nurtures excellence, The company incorporates the latest global innovations.

Driven by the pasion to create world-class entity for itself, the company has an environment that encourages the best potential management which incorporates the best technology and team- work which stimulates all round creativity, expansion and further improvements,

The company and the qualified engineers and staff remain alert to the global applications, and market feed- backs.







All part products have been tested for strength and durability meeting the most stringent international qality and specification standards. The company has an efficient manufacturing facility with in-house testing apparatus and systems for quality checks.

The ultimate satisfaction of valued clients endorses the company's Commitment for best techniques and designs backed by value based performance ethics.

The company out-sources the best materials and best qualty 'Business, Quality Management' which has triggered to consolidate the effective costs, Today, it offers prime & reliable products at a very competitive market prices. the comapny remains ever alert to provide and execute the best'After-sales- Service'


















S.S. CABIN



S.S. GLASS



CAPSULE CABIN (M.S. & S.S.)



GOLDEN CABIN



STRECTURE CABIN (M.S. & S.S.)



ELEVATOR DOORS



COLLAPSIBLE DOORS



IMPERFORATED DOORS



M.S. SWING DOORS



MANUAL TELESCOPIC DOORS



GLASS AUTO DOORS



S.S. AUTO DOORS





C.O.P. & L.O.P.







ELEVATOR MACHINE



TRACTION



UPPER TRACTION






GEARLESS MACHINE GEARLESS MACHIN

ELEVATOR DOOR HEADER











FEATURES:

No of Stop:

& Stop Down Collective & 6 **Stop Collective Selective** Ext. 16 Stop Down Collective and 11 Stop Collective 0.5

meter/sec **Speed :** Up to 5 misec.

Operations:

Regular V3F, Down Callective V3F and Collective Selective V3F, Also suitable for Auto Door, Double Door (Two Side Opening)





HYDROLIC

HYDROLIC PANEL **FEATURES:**

All Type of Hydrauic Program Supported. You Can program as per yor no of Valve requirement. All Valve and motor On off timing is programmable on board. You can also program for bouble side Auto Door. Up to 8 stop Regular as well as AUTO DOOR supported All other Feature's same as Card.

ARD

AUTOMATIC RESCUE

DEVICE **FEATURES**: In case of a main power supply failure, the lift stopped between two floors is moved to floor level, the automatic door id opened and passengers are out safely, For lifts with automatic door, in case of a main power supply failure at floor level, the door is remain opened.

USE:

Thaisdidesideithoutuitablenefgenthopower source allocated for the elevator.



ALL TYPE TOOL KITS



FASTNERS




I-BOLT (THIMBLE)





OTIS TYPE GATE LOCK



SWING DOOR LOCK



GUIDE CLIP



ROPE CLIP







Elevator Ropes





R.R. CAM



CABLE



We Supports:-



SKYTCCH

- LIFT & ESCALATOR -





- **Address:** K-3472, Khonagoriyan, near RTO office, jagatpura, Jaipur (Rajasthan)
- **E-mail**: mrlalaramgurjar@gmail.com
- Website:- www.skytechlift.com
- Contact Us :- 9999509316 / 9785009316